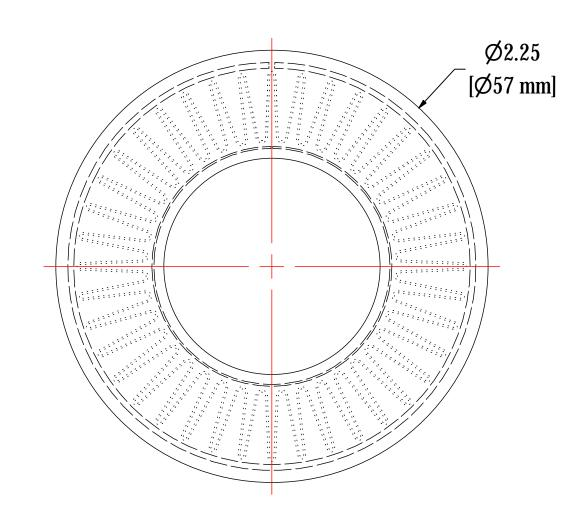

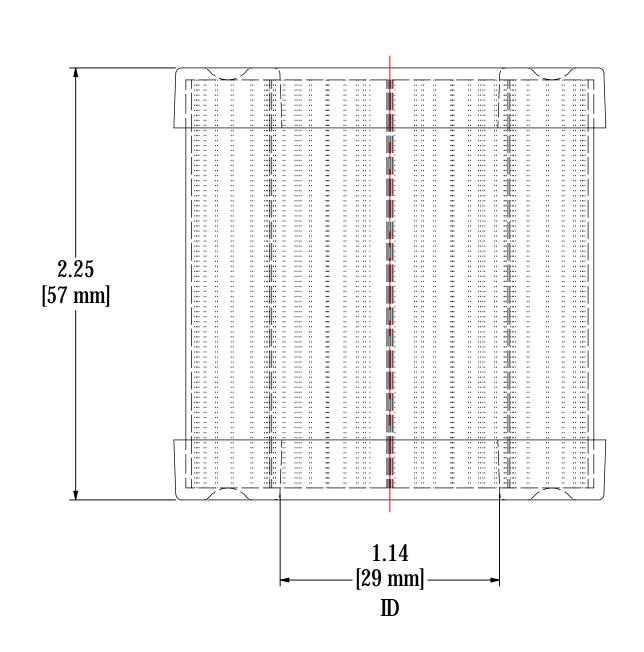
REV	DESCRIPTION	ECN#	CHG BY	DATE	APP'D
A	UPDATED ELEMENT SPECS	17949	TAS	12/17/19	NAD







ELEMENT SPECS						
PART NUMBER	08					
MATERIAL	PAPER					
FLOW RATE	15 CFM	25 m³/hr				
SURFACE AREA	0.3 ft <sup>2</sup>	0.0 m <sup>2</sup>				
I.D.	1.14"	29mm				
O.D.	2.25"	57mm				
HEIGHT	2.25"	57mm				

4=2	COIDEDC®
smi	JULDERU
	Filtration • Separation • Silencing 630.773.1363 • www.solbergmfg.com
R	630.773.1363 • www.solbergmfg.com

THE INFORMATION CONTAINED HEREIN IS CONFIDENTIAL AND THE PROPERTY OF SOLBERG MANUFACTURING INC. AND IT IS FURNISHED TO YOU WITH THE EXPRESS UNDERSTANDING THAT IT WILL NOT BE REPRODUCED, COPIED IN ANY MANNER, LOANED OR OTHERWISE TRANSFERRED TO OTHERS ENTIRELY OR IN PART, NOR USED FOR ANY PURPOSE OTHER THAN FOR WHICH IT WAS FURNISHED. IT WILL BE RETURNED UPON REQUEST TO SOLBERG MANUFACTURING INC. THE ABOVE RESTRICTION IS IN ADDITION TO, AND DOES NOT IN ANY WAY ALTER, ANY OTHER RESTRICTIONS WHICH MAY APPLY TO THE INFORMATION CONTAINED HEREIN.

## **TOLERANCES**

DIMENSIONS ARE FOR REFERENCE ONLY. ALL DIMENSIONS ARE SUBJECT TO CHANGE **UPON PRODUCTION.** 

UNLESS OTHERWISE SPECIFIED:
-DIMENSIONS ARE IN INCHES
-REF: APPROXIMATE DIMENSIONS, NO TOLERANCES APPLY
-FINISH: BREAK EDGES TO .005-.020 RADIUS/CHAMFER

MODEL NUMBER: 08	SHEET:
WODEL NOWBER: 00	1 OF 1

**DESCRIPTION:** 08, PAPER

PROJECT:	DRAWN BY: NAS	APPROVED BY:	RE\
	<b>DATE</b> : 6/25/2019	DATE:	А